

Ratings Direct[®]

Volkswagen Bank GmbH

Primary Credit Analyst:

Heiko Verhaag, CFA, FRM, Frankfurt + 49 693 399 9215; heiko.verhaag@spglobal.com

Secondary Contact:

Harm Semder, Frankfurt + 49 693 399 9158; harm.semder@spglobal.com

Table Of Contents

Ratings Score Snapshot

Credit Highlights

Outlook

Key Metrics

Anchor: 'bbb+' For A German Bank With European Exposure

Business Position: Constrained By The Bank's Role As A Monoline European Auto Finance Provider

Capital And Earnings: Very Strong Capitalization Supported By Stable Earnings

Risk Position: Sound Asset Quality And Prudent Risk Management Balance Concentration In The Auto Sector

Funding And Liquidity: An Adequate Funding Profile, Owing To Granular **Customer Deposits**

Support: Credit Strength, In Line With The Parent's

Environmental, Social, And Governance

Table Of Contents (cont.)

WWW.STANDARDANDPOORS.COM/RATINGSDIRECT

Key Statistics

Related Criteria

Related Research

Volkswagen Bank GmbH

Ratings Score Snapshot

Issuer Credit Rating

BBB+/Stable/A-2

SACP: bbb+			Support: 0 —		Additional factors: 0
Anchor	bbb+		ALAC support	0	Issuer credit rating
Business position	Constrained	-2	, ie to support		
Capital and earnings	Very strong	+2	GRE support	0	
Risk position	Adequate	0			DDD //Ct-bl-/A 2
Funding	Adequate	0	Group support	0	BBB+/Stable/A-2
Liquidity	Adequate				
CRA adjustm	ent	0	Sovereign support	0	

ALAC--Additional loss-absorbing capacity, CRA--Comparable ratings analysis, GRE--Government-related entity, ICR--Issuer credit rating. SACP--Stand-alone credit profile.

Credit Highlights

Key strengths	Key risks
Very strong capitalization and stable revenue.	New business dependence on the parent's auto sales.
A stable retail deposit base.	Concentrated exposure and volatility in the car finance business.
Deep integration into the captive finance value chain of VW Group with clear strategic objectives.	

Volkswagen Bank GmbH's (VW Bank's) strong earnings and product offering will support VW Group's electrification strategy. As a fully owned captive finance subsidiary of German car producer Volkswagen AG (VW; BBB+/Stable/A-2), VW Bank has a core strategic business purpose of promoting the sale of products of the group, including support to VW dealers and stronger customer relationships. S&P Global Ratings does not expect this role to change in the foreseeable future, but rather be strengthened by the important role to promote the sale of electric vehicles. The expected annual transfer of local GAAP profits of about €400 million will help support the industrial transformation.

VW Bank's very strong capitalization will remain its main rating strength. We project the bank's capitalization to remain very strong, with an expected S&P Global Ratings' risk-adjusted capital (RAC) ratio of 18%-19% over 2022-2023, slightly down from an estimated 19% as of end-2021. The elevated capital level compared with that of pre-COVID-19 years is mainly from decreased financing volumes over the pandemic years. It is also supported by the reinjection of 2020 annual profits into the bank, potentially driven by European Central Bank (ECB) guidance on dividend restrictions for European banks, after the profit and loss transfer agreement triggered distributions to the

parent.

VW Bank' asset quality will benefit from the economic recovery and stronger-than-expected residual values. We anticipate that the bank will maintain its sound asset quality over 2022 and 2023, after a largely nonexistent expected cost of risk in 2021. We expect cost of risk of 20-25 basis points (bps), closer to pre-pandemic levels. We expect elevated collateral values will continue to support VW Bank's asset quality over 2022.

S&P Global Ratings acknowledges a high degree of uncertainty about the extent, outcome, and consequences of the military conflict between Russia and Ukraine.

Irrespective of the duration of military hostilities, sanctions and related political risks are likely to remain in place for some time. Potential effects could include dislocated commodities markets--notably for oil and gas--supply chain disruptions, inflationary pressures, weaker growth, and capital market volatility. As the situation evolves, we will update our assumptions and estimates accordingly. See our macroeconomic and credit updates here: Russia-Ukraine Macro, Market, & Credit Risks. Note that the timing of publication for rating decisions on European issuers is subject to European regulatory requirements.

Outlook

The stable outlook indicates our expectations that VW Bank will maintain fairly steady financial performance over the next two years and very strong capitalization, while continuing to play an important role in VW's financing solutions.

Upside scenario

We would consider an upgrade if an improving credit profile for the parent would indicate stronger capacity to provide extraordinary support to VW Bank if needed. While more unlikely, we could also consider an upgrade if the bank manages to improve its business stability through further diversification or materially boost its risk-adjusted profitability through more efficient operations.

Downside scenario

We consider a downgrade a remote scenario as long as parent VW maintains its credit strengths. We would only consider downgrading VW Bank if we observed that its strategic relevance to the group, expressed in its core group status, weakened, along with its stand-alone creditworthiness. A negative rating action on the parent alone would likely not lead to a downgrade to the bank, reflecting our assessment of it as an insulated entity.

Key Metrics

Volkswagen Bank GmbHKey Ratios And Forecasts							
		Fiscal ye	ear ended	Dec. 31			
(%)	2019a	2020a	2021f	2022f	2023f		
Growth in operating revenue	(17.8)	2.2	3.5-4.5	(3.5)-(4.5)	3.0-4.0		

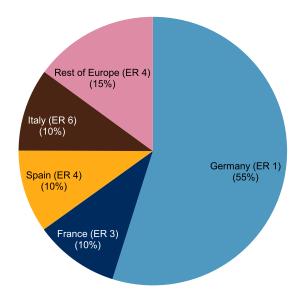
Volkswagen Bank GmbHKey Ratios And Forecasts (cont.)								
	Fiscal year ended Dec. 31							
(%)	2019a	2020a	2021f	2022f	2023f			
Growth in customer loans	(19.2)	(6.7)	(2.5)-(3.5)	3.0-5.0	3.0-5.0			
Net interest income/average earning assets (NIM)	2.3	2.5	2.7-2.9	2.7-2.9	2.7-2.9			
Cost to income ratio	46.4	43.7	42.0-44.0	44.5-46.5	43.5-46.0			
Return on average common equity	5.0	6.6	5.8-7.1	4.7-5.7	4.9-6.0			
New loan loss provisions/average customer loans	0.2	0.4	0.0-0.1	0.2-0.3	0.2-0.3			
Gross nonperforming assets/customer loans	2.3	2.6	3.1-3.4	2.4-2.7	2.3-2.6			
Risk-adjusted capital ratio	17.5	17.3	18.5-19.5	18.5-19.5	18.0-19.0			

All figures are S&P Global Ratings-adjusted. a--Actual. f--Forecast. NIM--Net interest margin.

Anchor: 'bbb+' For A German Bank With European Exposure

Our anchor for VW Bank is 'bbb+' and is in line with German domestic banks, despite VW Bank's international exposure. It takes into account the German industry risk score of '4' and our view of the weighted-average economic risk across countries where VW Bank operates rounding to '2'. Since June 2021, we have assigned stable trends to both our economic risk and industry risk scores.

Chart 1 VW Bank's Loan Portfolio Contains A Majority Of German Exposure But also large shares of higher-risk countries



ER--Economic risk. Source: S&P Global Ratings. Copyright © 2022 by Standard & Poor's Financial Services LLC. All rights reserved. Our assessment of economic risk considers the strengths of Germany's highly diverse and competitive economy, with a demonstrated ability to absorb economic and financial shocks. We also anticipate that Germany's ample fiscal and monetary measures continue to mitigate the pandemic's cyclical shock to the economy, the banking system, and retail and corporate customers, as well as to limit German banks' credit losses. Nevertheless, the high degree of openness, with exports accounting for 50% of GDP, makes the trajectory of recovery also dependent on broad-based international developments. Our stable trend on economic risk signals that we have greater confidence that German households, corporates, and public finances will remain well-cushioned from the pandemic's negative effects. Similarly, despite elevated German house-price growth in recent years, we consider a rapid correction after a period of rising house prices unlikely in the next couple of years. Our assessment of industry risk considers the dual pressures from the pandemic's economic impact on banks' balance sheets, and the banking sector's profitability challenges due to poor cost efficiency, rising risks from technology disruption, and low interest rates. We believe that German banks operate in a highly competitive and structurally overbanked banking market, with low gross margin; and banks' progress in improving their structural revenue diversification, cost bases, and digitalization has widened the sector's gap with leading banking systems. Interest rates are likely to remain unsupportive for longer, putting further pressure on German banks' already-depressed interest income, and the pandemic has accelerated the move toward digital banking services, an area in which we see German banks as lagging peers. We see cost pressures from the imperative for the German banking industry to invest significantly in the core banking systems and digital customer services that are essential to avoid the risks of tech disruption and franchise damage from cyberattacks and customer data mismanagement.

Business Position: Constrained By The Bank's Role As A Monoline European **Auto Finance Provider**

We consider VW Bank's business position a major ratings constraint due to the bank's business model as a captive finance company and consequently its focus on one activity--car financing. This approach is in line with our assessment of most peer captive finance subsidiaries in Europe such as FCA Bank, FCE Bank, or PSA Banque France. We note, however, the sound financial prospects stemming from VW Bank's strong regional European business diversity (with material operations in nine EU countries), its sharpened focus and efficiency measures from its reorganization as the VW group's EU bank, and a groupwide growth strategy that is bolstered by VW's commitment to good capitalization.

VW Bank's strategy remains fully aligned with that of its parent, by providing banking services and supporting vehicle sales across Europe and promoting customer loyalty. This also means the bank relies on the fortunes of its parent in terms of sales and brand recognition.

The lending business comprises vehicle related loans to retail customers, business customers, and dealers; and auto loans on its HeyCar platform (a joint venture with Daimler, Allianz, and Renault Group and RCI Bank and Services) that include those for non-VW related brands. We expect this online channel also to support an increasing share of used car financing, supporting materially the growth in operating revenue.

We expect first-half 2021 to have marked the low point of lending volumes, with about €51 billion in net receivables.

The economic recovery, combined with a gradually growing share of used car financing and our expectations of steadily normalizing new car supply should benefit business growth.

VW Bank's direct banking activities in Germany, with customer deposits of 26.6 billion as of first-half 2021, in our view provide stability to the bank's business model, notably in terms of funding, but also in terms of additional fee income from brokered banking products. In cooperation with partners, the bank provides mortgage loans and investment products for retail customers among other products.

Capital And Earnings: Very Strong Capitalization Supported By Stable Earnings

We believe VW Bank will maintain its key rating strength of very strong capital and earnings, reflecting its good earnings generation and VW's commitment to maintain high capital ratios at its EU banking business. We project that the bank's RAC ratio (before diversification) will remain comfortably above 18% over 2022-2023.

In our base-case scenario for the coming two years, we expect:

- · A gradual normalization of supply bottlenecks and increasing financing volumes of new and used cars.
- Loan growth of about 4% annually.
- A stable net interest margin of about 2.8%.
- Some cost inflation and a normalizing risk cost at about 25 bps.
- Annual net income under IFRS of €500 million-€600 million over 2022 and 2023.

However, local GAAP results under HGB will be distributed to the parent based on the profit and loss transfer agreement, constraining the bank's earnings retention under IFRS.

Next to very strong capital ratios, relatively high pre-provision operating income provides a sufficient buffer to cover normalized losses. We project the three-year average earnings buffer will remain solid, at 120-130 bps, indicating that VW Bank has adequate earnings to cover more than our assumed annual normalized losses, which will be about €330 million in 2022. This level compares favorably with that of many domestic and international universal banks but is weaker than that of most rated captives and consumer-finance-focused peers.

We anticipate that the bank will maintain its conservative capital management and its asset mix and growth are unlikely to change materially in the next few years. Furthermore, we expect that VW will remain committed to maintaining very strong capitalization at VW Bank, supporting the bank's business growth through capital injections, if necessary.

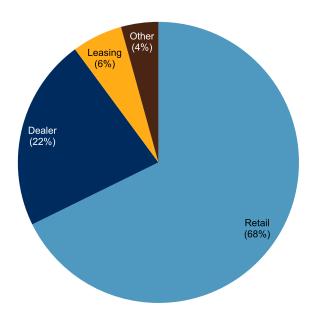
Risk Position: Sound Asset Quality And Prudent Risk Management Balance Concentration In The Auto Sector

We assess VW Bank's risk position as a neutral rating factor because we adequately capture the bank's domestic and European auto loans and dealer financings in our RAC ratio. VW Bank's auto loans are highly collateralized, and we

see its loss experience in line with that of its peers.

Retail auto loan exposure (€32 billion as of midyear 2021) are granular, highly collateralized, and principally to customers in European countries with relatively lower risk. Although dealer and corporate exposure (€11 billion as of midyear 2021) inherently features single-name concentration, the 20 largest exposures represent a low proportion of the bank's total adjusted capital.

Chart 2 VW Bank's Loan Portfolio Is Dominated By Retail Customers

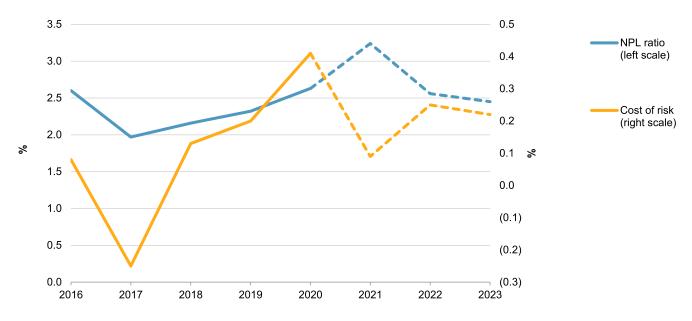


Source: S&P Global Ratings.

Copyright © 2022 by Standard & Poor's Financial Services LLC. All rights reserved.

We recognize that VW Bank has limited interest-rate risk from a largely matched funding structure. It also has low residual-value risk because leasing business is mainly executed at VW Financial Services. Generally, we believe the risks the bank assumes show low complexity. VW Bank's asset quality is adequate and in line with that of peer captive financing subsidiaries, with nonperforming loans (NPLs) expected to have peaked at somewhat above 3% of the total loans at year-end 2021 compared with 2.6% of total loans in 2020. We also expect cost of risk to normalize at 20-25 bps in 2022 and 2023.

Chart 3 VW Bank's Credit Quality Is Expected To Normalize Over 2022



NPL--Non-performing loans. Source: S&P Global Ratings. Own Assumption And Forecasts. Copyright © 2022 by Standard & Poor's Financial Services LLC. All rights reserved.

Funding And Liquidity: An Adequate Funding Profile, Owing To Granular **Customer Deposits**

We consider VW Bank's funding and liquidity position as in line with peers'.

The bank's access to a large core deposit base, which accounted for about 66% of its funding at midyear 2021, differentiates it from its captive finance peer group. The large majority of customer deposits consist of granular retail deposits. Although we generally consider direct bank customer deposits more price sensitive and less stable than those of large retail banks, VW Bank's deposit and customer base has, in our view, proven robust, underlining its deposit franchise. This makes it less sensitive to volatile wholesale funding sources, as demonstrated by the bank's stable funding ratio of 106% as of midyear 2021. We understand VW Bank will optimize its funding sources from a cost perspective, considering the still-negative near-term rates in the eurozone, which could lead to a somewhat lower share of customer deposits. As of midyear 2021, the bank's loan-to-deposit ratio was about 115%, with wholesale funds covering the gap.

This exposes VW Bank to some refinancing risk, but the bank has access to some uncommitted lines and assets eligible for refinancing at the ECB. The bank regularly conducts liquidity stress tests to identify shortcomings in stressed environments. We also expect VW Bank to scale up its deposit funding by offering slightly more attractive terms. In our view, these liquidity buffers add to the bank's 2.4x BLAST ratio (broad liquid assets to short-term wholesale funding) as of midyear 2021. Furthermore, we expect VW Bank will have access to funding from its parent in the event of financial distress.

Support: Credit Strength, In Line With The Parent's

VW Bank remains a significant earnings contributor to its parent, and its captive finance operations are integral to the group's sales strategy. We therefore view VW Bank as having a core group status in VW's business model, indicating our expectation of group support under any foreseeable circumstances. We see the rating on VW as a floor for our rating on VW Bank, as long as the bank remains a core subsidiary.

At the same time, we consider VW Bank insulated from its corporate parent, making it potentially eligible for a rating above that of the parent if its stand-alone credit profile would justify this, which currently is not the case. This reflects VW Bank's regulatory status as a bank, an independent operational setup, and largely no funding dependence from the parent despite some intercompany funding. Regulatory restrictions regarding liquidity, capital, and funding could prevent VW Bank from supporting the group to the extent it would jeopardize the bank's own creditworthiness.

Although VW Bank is subject to requirements for own funds and eligible liabilities that it already meets, we believe it would not be targeted for meaningful recapitalization, but rather put into insolvency if it were to fail. This makes the ratings on the bank ineligible for uplift for additional loss absorbing capacity.

Environmental, Social, And Governance

ESG Credit Indicators



ESG credit indicators provide additional disclosure and transparency at the entity level and reflect S&P Global Ratings' opinion of the influence that environmental, social, and governance factors have on our credit rating analysis. They are not a sustainability rating or an S&P Global Ratings ESG Evaluation. The extent of the influence of these factors is reflected on an alphanumerical 1-5 scale where 1 = positive, 2 = neutral, 3 = moderately negative, 4 = negative, and 5 = very negative. For more information, see our commentary "ESG Credit Indicators: Definition And Applications,

We do not see ESG credit factors influencing VW Bank's credit quality materially different from peers and view these factors as neutral to the rating. In our view, the bank's concentrated activities in car financing exposes it to environmental risks to a somewhat larger extent than other banking peers'. In particular, we see VW Bank as more exposed than its industry peers due to carbon dioxide regulations for automakers in the EU and the secular shift to electrified vehicles. Nevertheless, the bank plays a key role in promoting the sales of electrified vehicles and, through this, reduce the environmental impact of its fleet. We consider VW Bank's exposure to governance and social risks not materially different from those of industry peers.

Key Statistics

Table 1

Volkswagen Bank GmbHKey Figures								
	Year ended Dec. 31							
(Mil. €)	2021*	2020	2019	2018	2017			
Adjusted assets	65,246	66,908	68,406	83,002	78,699			
Customer loans (gross)	51,854	54,154	58,038	71,816	71,424			
Adjusted common equity	10,649	9,116	8,976	11,580	11,232			
Operating revenue	797	1,747	1,710	2,081	2,228			
Noninterest expense	437	763	793	932	1,363			
Core earnings	191	603	555	758	671			

^{*}Half-year results.

Table 2

Volkswagen Bank GmbHBusiness Position								
	Year ended Dec. 31							
(%)	2021*	2020	2019	2018	2017			
Total revenue from business line (currency in millions)	797.0	1,844.0	1,713.0	2,380.0	2,312.0			
Commercial banking/total revenue from business line	16.3	13.1	15.8	53.0	24.3			
Retail banking/total revenue from business line	83.9	69.6	75.3	42.3	51.7			
Commercial and retail banking/total revenue from business line	100.3	82.7	91.1	95.3	76.0			
Insurance activities/total revenue from business line	N/A	6.5	7.8	5.9	9.0			
Other revenue/total revenue from business line	(0.3)	10.8	1.1	(1.2)	15.1			
Return on average common equity	3.6	6.6	5.0	6.1	7.1			

^{*}Half-year results. N/A--Not applicable.

Table 3

Volkswagen Bank GmbHCapital And Earnings								
		Year e	ended Dec	. 31				
(%)	2021*	2020	2019	2018	2017			
Tier 1 capital ratio	18.9	17.1	15.6	15.5	15.6			
S&P Global Ratings' RAC ratio before diversification	N/A	17.3	17.5	20.1	21.4			
S&P Global Ratings' RAC ratio after diversification	N/A	17.5	17.7	20.1	21.2			
Adjusted common equity/total adjusted capital	100.0	100.0	100.0	100.0	100.0			
Net interest income/operating revenue	100.3	87.3	91.3	108.9	98.2			
Fee income/operating revenue	2.3	6.0	0.0	(8.5)	(1.7)			
Market-sensitive income/operating revenue	(7.0)	0.3	(0.2)	4.1	(2.2)			
Cost to income ratio	54.8	43.7	46.4	44.8	61.2			
Preprovision operating income/average assets	1.1	1.5	1.2	1.4	1.3			
Core earnings/average managed assets	0.6	0.9	0.7	0.9	1.0			

^{*}Half-year results. RAC--Risk-adjusted capital. N/A--Not applicable.

Table 4

Volkswagen Bank GmbHRisk Position								
	Year ended Dec. 31							
(%)	2021*	2020	2019	2018	2017			
Growth in customer loans	(8.5)	(6.7)	(19.2)	0.5	49.8			
Total diversification adjustment/S&P Global Ratings' RWA before diversification	N/A	(1.2)	(1.0)	0.3	1.1			
Total managed assets/adjusted common equity (x)	6.1	7.3	7.6	7.2	7.0			
New loan loss provisions/average customer loans	(0.2)	0.4	0.2	0.1	(0.3)			
Net charge-offs/average customer loans	N.M.	0.4	0.1	0.1	0.0			
Gross nonperforming assets/customer loans + other real estate owned	N/A	2.6	2.3	2.2	2.0			
Loan loss reserves/gross nonperforming assets	N/A	78.4	81.6	76.3	77.2			

^{*}Half-year results. RWA--Risk-weighted assets. N/A--Not applicable. N.M.--Not meaningful.

Table 5

Volkswagen Bank GmbHFunding And Liquidity								
		Year e	ended Dec	. 31				
(%)	2021*	2020	2019	2018	2017			
Core deposits/funding base	66.1	65.7	69.0	58.7	63.9			
Customer loans (net)/customer deposits	148.8	149.8	148.9	178.4	171.3			
Long-term funding ratio	92.6	92.3	93.9	90.2	90.8			
Stable funding ratio	106.0	105.1	99.4	92.6	92.4			
Short-term wholesale funding/funding base	8.9	9.2	7.2	11.5	10.9			
Broad liquid assets/short-term wholesale funding (x)	2.4	2.1	1.7	0.8	0.6			
Net broad liquid assets/short-term customer deposits	20.0	17.2	7.5	(5.6)	(7.4)			
Short-term wholesale funding/total wholesale funding	26.2	26.9	23.2	27.8	30.1			
Narrow liquid assets/three-month wholesale funding (x)	4.5	4.4	5.4	1.3	1.3			

^{*}Half-year results.

Related Criteria

- Criteria | Financial Institutions | General: Financial Institutions Rating Methodology, Dec. 9, 2021
- · Criteria | Financial Institutions | Banks: Banking Industry Country Risk Assessment Methodology And Assumptions, Dec. 9, 2021
- General Criteria: Environmental, Social, And Governance Principles In Credit Ratings, Oct. 10, 2021
- General Criteria: Hybrid Capital: Methodology And Assumptions, July 1, 2019
- General Criteria: Group Rating Methodology, July 1, 2019
- · Criteria | Financial Institutions | General: Risk-Adjusted Capital Framework Methodology, July 20, 2017
- · General Criteria: Methodology For Linking Long-Term And Short-Term Ratings, April 7, 2017
- General Criteria: Principles Of Credit Ratings, Feb. 16, 2011

Related Research

- Volkswagen AG, Feb. 2, 2022
- German Bank Ratings Affirmed Under Revised Financial Institutions Criteria, Jan. 28, 2022
- Banking Industry Country Risk Assessment: Germany, Oct 5, 2021
- Various German Banks Downgraded On Persistent Profitability Challenges And Slow Digitalization Progress, June 24, 2021
- Research Update: VW Bank GmbH 'A-/A-2' Ratings Affirmed And Outlook Still Negative After Parent Volkswagen's Outlook Revision To Stable, April 28, 2021

Seuer Credit Rating	Ratings Detail (As Of March 15, 2022)*	
Commercial Paper Local Currency	Volkswagen Bank GmbH	
Local Currency	Issuer Credit Rating	BBB+/Stable/A-2
Senior Subordinated Senior Unsecured Senior Unsecured Short-Term Debt A-2 Issuer Credit Ratings History 24-Jun-2021 12-Oct-2015 BBB+/Stable/A-2 24-Sep-2015 A-/Negative/A-2 24-Sep-2015 A-/Negative/A-1 Sovereign Rating Germany AAA/Stable/A-1+ Related Entities Banco Volkswagen S.A. Issuer Credit Rating Brazil National Scale Navistar Financial, S.A. de C.V. SOFOM, E.R. Issuer Credit Rating CaVal (Mexico) National Scale Senior Unsecured CaVal (Mexico) National Scale Short-Term Debt CaVal (Mexico) National Scale Short-Term Debt CaVal (Mexico) National Scale Senior Unsecured CaVal (Mexico) National Scale Short-Term Debt CaVal (Mexico) National Scale	Commercial Paper	
Senior Unsecured BBB+ Short-Term Debt A-2	Local Currency	A-2
Short-Term Debt	Senior Subordinated	BBB
Issuer Credit Ratings History 24-Jun-2021 BBB+/Stable/A-2 12-Oct-2015 A-/Negative/A-2 24-Sep-2015 A-/Watch Neg/A-1 Sovereign Rating AAA/Stable/A-1+ Related Entities Banco Volkswagen S.A. Issuer Credit Rating Brazil National Scale brAAA/Stable/ Navistar Financial, S.A. de C.V. SOFOM, E.R. Issuer Credit Rating CaVal (Mexico) National Scale mxAA+/Stable/mxA-1+ Senior Unsecured CaVal (Mexico) National Scale mxAA+ Short-Term Debt CaVal (Mexico) National Scale mxA-1+ Senior Unsecured CaVal (Mexico) National Scale mxA-1+ Senior Unsecured CaVal (Mexico) National Scale mxA-1+ Senior Unsecured CaVal (Mexico) National Scale mxA-1+ Scania AB (publ.) Issuer Credit Rating BBB/Stable/A-2 Nordic Regional Scale //K-2 South Africa National Scale zaAAA//zaA-1+ TRATON SE	Senior Unsecured	BBB+
24-Jun-2021 12-Oct-2015 24-Sep-2015 A-/Negative/A-2 24-Sep-2015 A/Watch Neg/A-1 Sovereign Rating Germany AAA/Stable/A-1+ Related Entities Banco Volkswagen S.A. Issuer Credit Rating Brazil National Scale brAAA/Stable/ Navistar Financial, S.A. de C.V. SOFOM, E.R. Issuer Credit Rating CaVal (Mexico) National Scale mxAA+/Stable/mxA-1+ Senior Unsecured CaVal (Mexico) National Scale Short-Term Debt CaVal (Mexico) National Scale Scania AB (publ.) Issuer Credit Rating BBB/Stable/A-2 Nordic Regional Scale South Africa National Scale TRATON SE	Short-Term Debt	A-2
12-Oct-2015	Issuer Credit Ratings History	
24-Sep-2015 Sovereign Rating Germany AAA/Stable/A-1+ Related Entities Banco Volkswagen S.A. Issuer Credit Rating Brazil National Scale Navistar Financial, S.A. de C.V. SOFOM, E.R. Issuer Credit Rating CaVal (Mexico) National Scale Senior Unsecured CaVal (Mexico) National Scale Short-Term Debt CaVal (Mexico) National Scale Scania AB (publ.) Issuer Credit Rating Nordic Regional Scale South Africa National Scale TRATON SE	24-Jun-2021	BBB+/Stable/A-2
Sovereign Rating Germany AAA/Stable/A-1+ Related Entities Banco Volkswagen S.A. Issuer Credit Rating Brazil National Scale Navistar Financial, S.A. de C.V. SOFOM, E.R. Issuer Credit Rating CaVal (Mexico) National Scale Senior Unsecured CaVal (Mexico) National Scale Short-Term Debt CaVal (Mexico) National Scale Scania AB (publ.) Issuer Credit Rating BBB/Stable/A-2 Nordic Regional Scale South Africa National Scale TRATON SE	12-Oct-2015	A-/Negative/A-2
Related Entities Banco Volkswagen S.A. Issuer Credit Rating Brazil National Scale brAAA/Stable/ Navistar Financial, S.A. de C.V. SOFOM, E.R. Issuer Credit Rating CaVal (Mexico) National Scale mxAA+/Stable/mxA-1+ Senior Unsecured CaVal (Mexico) National Scale mxAA+ Short-Term Debt CaVal (Mexico) National Scale mxA-1+ Scania AB (publ.) Issuer Credit Rating BBB/Stable/A-2 Nordic Regional Scale//K-2 South Africa National Scale zaAAA//zaA-1+ TRATON SE	24-Sep-2015	A/Watch Neg/A-1
Related Entities Banco Volkswagen S.A. Issuer Credit Rating Brazil National Scale Navistar Financial, S.A. de C.V. SOFOM, E.R. Issuer Credit Rating CaVal (Mexico) National Scale Senior Unsecured CaVal (Mexico) National Scale Short-Term Debt CaVal (Mexico) National Scale Scania AB (publ.) Issuer Credit Rating BBB/Stable/A-2 Nordic Regional Scale South Africa National Scale TRATON SE	Sovereign Rating	
Banco Volkswagen S.A. Issuer Credit Rating Brazil National Scale Navistar Financial, S.A. de C.V. SOFOM, E.R. Issuer Credit Rating CaVal (Mexico) National Scale Senior Unsecured CaVal (Mexico) National Scale Short-Term Debt CaVal (Mexico) National Scale Scania AB (publ.) Issuer Credit Rating BBB/Stable/A-2 Nordic Regional Scale South Africa National Scale TRATON SE	Germany	AAA/Stable/A-1+
Issuer Credit Rating Brazil National Scale Navistar Financial, S.A. de C.V. SOFOM, E.R. Issuer Credit Rating CaVal (Mexico) National Scale Senior Unsecured CaVal (Mexico) National Scale Short-Term Debt CaVal (Mexico) National Scale Scania AB (publ.) Issuer Credit Rating BBB/Stable/A-2 Nordic Regional Scale South Africa National Scale TRATON SE	Related Entities	
Brazil National Scale Navistar Financial, S.A. de C.V. SOFOM, E.R. Issuer Credit Rating Ca Val (Mexico) National Scale Senior Unsecured CaVal (Mexico) National Scale Short-Term Debt CaVal (Mexico) National Scale Scania AB (publ.) Issuer Credit Rating BBB/Stable/A-2 Nordic Regional Scale South Africa National Scale brAAA/Stable/ mxAA+/Stable/mxA-1+ mxAA+ mxAA+ Short-Term Debt mxA-1+ Scania AB (publ.) Issuer Credit Rating BBB/Stable/A-2 //K-2 zaAAA//zaA-1+ TRATON SE	Banco Volkswagen S.A.	
Navistar Financial, S.A. de C.V. SOFOM, E.R. Issuer Credit Rating CaVal (Mexico) National Scale Senior Unsecured CaVal (Mexico) National Scale Short-Term Debt CaVal (Mexico) National Scale Scania AB (publ.) Issuer Credit Rating Nordic Regional Scale South Africa National Scale TRATON SE mxA+/Stable/mxA-1+ mxAA+ mxA+/Stable/mxA-1+ mxA+ mxA+/Stable/mxA-1+ mxA+/Stable/mxA-1+ mxA+/Stable/mxA-1+ mxA+/Stable/mxA-1+ mxA+/Stable/mxA-1+ mxA+/Stable/mxA-1+ mxAA+/Stable/mxA-1+ mxA-1+ Scania AB (publ.) Issuer Credit Rating BBB/Stable/A-2 //K-2 south Africa National Scale mxA-1+ m	Issuer Credit Rating	
Issuer Credit Rating CaVal (Mexico) National Scale Senior Unsecured CaVal (Mexico) National Scale Short-Term Debt CaVal (Mexico) National Scale Scania AB (publ.) Issuer Credit Rating Nordic Regional Scale South Africa National Scale TRATON SE mxA+/Stable/mxA-1+ mxA+/ MxA-1+ MxA-1+	Brazil National Scale	brAAA/Stable/
CaVal (Mexico) National Scale Senior Unsecured CaVal (Mexico) National Scale Short-Term Debt CaVal (Mexico) National Scale Scania AB (publ.) Issuer Credit Rating Nordic Regional Scale South Africa National Scale TRATON SE mxAA+ mxAA-1+ mxAA+ mxAA-1+ mxAA+ scale mxAA+ mxAA-1+ mxAA+ mxAA-1+ mxAA+ mxAA-1+ mxAA+	Navistar Financial, S.A. de C.V. SOFOM, E.R.	
Senior Unsecured CaVal (Mexico) National Scale Short-Term Debt CaVal (Mexico) National Scale Scania AB (publ.) Issuer Credit Rating Nordic Regional Scale South Africa National Scale TRATON SE mxA-1+ mxA-1+ BBB/Stable/A-2 //K-2 zaAAA//zaA-1+	Issuer Credit Rating	
CaVal (Mexico) National Scale Short-Term Debt CaVal (Mexico) National Scale Scania AB (publ.) Issuer Credit Rating BBB/Stable/A-2 Nordic Regional Scale South Africa National Scale TRATON SE	CaVal (Mexico) National Scale	mxAA+/Stable/mxA-1+
CaVal (Mexico) National Scale Scania AB (publ.) Issuer Credit Rating Nordic Regional Scale South Africa National Scale TRATON SE mxA-1+ BBB/Stable/A-2 //K-2 zaAAA//zaA-1+		mxAA+
Issuer Credit Rating Nordic Regional Scale South Africa National Scale TRATON SE BBB/Stable/A-2 //K-2 zaAAA//zaA-1+		mxA-1+
Nordic Regional Scale//K-2 South Africa National Scale zaAAA//zaA-1+ TRATON SE	Scania AB (publ.)	
South Africa National Scale zaAAA//zaA-1+ TRATON SE	Issuer Credit Rating	BBB/Stable/A-2
TRATON SE	Nordic Regional Scale	//K-2
	South Africa National Scale	zaAAA//zaA-1+
Issuer Credit Rating BBB/Stable/	TRATON SE	
	Issuer Credit Rating	BBB/Stable/

Ratings Detail (As Of March 15, 2022)*(cont.)

Volkswagen AG

BBB+/Stable/A-2 Issuer Credit Rating

Volkswagen Financial Services AG

Issuer Credit Rating BBB+/Stable/A-2

Volkswagen Finans Sverige AB

Issuer Credit Rating

--/--/K-1 Nordic Regional Scale

Volkswagen International Belgium S.A.

Issuer Credit Rating BBB+/Stable/A-2

Commercial Paper

Local Currency A-2

Volkswagen Leasing, S.A. de C.V

Senior Secured

CaVal (Mexico) National Scale mxAAA

^{*}Unless otherwise noted, all ratings in this report are global scale ratings. S&P Global Ratings' credit ratings on the global scale are comparable across countries. S&P Global Ratings' credit ratings on a national scale are relative to obligors or obligations within that specific country. Issue and debt ratings could include debt guaranteed by another entity, and rated debt that an entity guarantees.

Copyright © 2022 by Standard & Poor's Financial Services LLC. All rights reserved.

No content (including ratings, credit-related analyses and data, valuations, model, software or other application or output therefrom) or any part thereof (Content) may be modified, reverse engineered, reproduced or distributed in any form by any means, or stored in a database or retrieval system, without the prior written permission of Standard & Poor's Financial Services LLC or its affiliates (collectively, S&P). The Content shall not be used for any unlawful or unauthorized purposes. S&P and any third-party providers, as well as their directors, officers, shareholders, employees or agents (collectively S&P Parties) do not guarantee the accuracy, completeness, timeliness or availability of the Content. S&P Parties are not responsible for any errors or omissions (negligent or otherwise), regardless of the cause, for the results obtained from the use of the Content, or for the security or maintenance of any data input by the user. The Content is provided on an "as is" basis. S&P PARTIES DISCLAIM ANY AND ALL EXPRESS OR IMPLIED WARRANTIES, INCLUDING, BUT NOT LIMITED TO, ANY WARRANTIES OF MERCHANTABILITY OR FITNESS FOR A PARTICULAR PURPOSE OR USE, FREEDOM FROM BUGS, SOFTWARE ERRORS OR DEFECTS, THAT THE CONTENT'S FUNCTIONING WILL BE UNINTERRUPTED OR THAT THE CONTENT WILL OPERATE WITH ANY SOFTWARE OR HARDWARE CONFIGURATION. In no event shall S&P Parties be liable to any party for any direct, incidental, exemplary, compensatory, punitive, special or consequential damages, costs, expenses, legal fees, or losses (including, without limitation, lost income or lost profits and opportunity costs or losses caused by negligence) in connection with any use of the Content even if advised of the possibility of such damages.

Credit-related and other analyses, including ratings, and statements in the Content are statements of opinion as of the date they are expressed and not statements of fact. S&P's opinions, analyses and rating acknowledgment decisions (described below) are not recommendations to purchase, hold, or sell any securities or to make any investment decisions, and do not address the suitability of any security. S&P assumes no obligation to update the Content following publication in any form or format. The Content should not be relied on and is not a substitute for the skill, judgment and experience of the user, its management, employees, advisors and/or clients when making investment and other business decisions. S&P does not act as a fiduciary or an investment advisor except where registered as such. While S&P has obtained information from sources it believes to be reliable, S&P does not perform an audit and undertakes no duty of due diligence or independent verification of any information it receives. Ratingrelated publications may be published for a variety of reasons that are not necessarily dependent on action by rating committees, including, but not limited to, the publication of a periodic update on a credit rating and related analyses.

To the extent that regulatory authorities allow a rating agency to acknowledge in one jurisdiction a rating issued in another jurisdiction for certain regulatory purposes, S&P reserves the right to assign, withdraw or suspend such acknowledgment at any time and in its sole discretion. S&P Parties disclaim any duty whatsoever arising out of the assignment, withdrawal or suspension of an acknowledgment as well as any liability for any damage alleged to have been suffered on account thereof.

S&P keeps certain activities of its business units separate from each other in order to preserve the independence and objectivity of their respective activities. As a result, certain business units of S&P may have information that is not available to other S&P business units. S&P has established policies and procedures to maintain the confidentiality of certain non-public information received in connection with each analytical process.

S&P may receive compensation for its ratings and certain analyses, normally from issuers or underwriters of securities or from obligors. S&P reserves the right to disseminate its opinions and analyses. S&P's public ratings and analyses are made available on its Web sites, www.standardandpoors.com (free of charge), and www.ratingsdirect.com (subscription), and may be distributed through other means, including via S&P publications and third-party redistributors. Additional information about our ratings fees is available at www.standardandpoors.com/usratingsfees.

STANDARD & POOR'S, S&P and RATINGSDIRECT are registered trademarks of Standard & Poor's Financial Services LLC.